**KAWASAKI KLR 650 US-Model from 2008** 

Item-No.: 650.206 00 01 black




# Assembling instructions

Side cases Top cases luggage frames Lock it system Softbags Aluminium luggage Leather luggage Protection bars Center stands Chopper parts Accessories



The kit includes the following parts:					
Quant	item no.	description	Quan	t item no.	description
1 1 1 1 1	700007643 700007644 700007645 700007646 700007647 700007649 150.763 150.970 150.789 150.784	carrier left carrier right mounting adapter front left mounting adapter front right mounting adapter top left mounting adapter top right bracing bow allen screw M 6 x 20 filister head screw M 6 x 30 allen screw M 8 x 55 allen screw M 8 x 30	4 4 12 6 8 2 Tip: Fit a After	151.070 151.071 150.809 150.810 150.799 151.143	lock it screw lock washer washer ø6,4 washer ø8,4 self-nock nut M6 spacer ø13 x ø9 x 12 mm  d screw on not too strong. all parts, the screws should be tightened



KAWASAKI KLR 650 US-Model from 2008

Item-No.: 650.206 00 01 black



### Assembling instructions

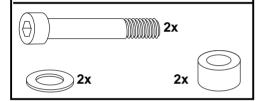
Preparing:

Dismantle blinkers. Screws are obsolete.

Fastening of the adapters left+right top:

At the front bolting of the original rear rack. Original screw is obsolete.

Use allen screws M8x55 with washers Ø8,4. Sandwich spacer Ø13xØ9x12mm.



Fastening of the adapters left+right top: scond fixing point at the original position of the blinkers together with them. Use filister head screws M6x30 with washers Ø6,4.
Inside use washers Ø6,4 and self lock



nut M6.

4x

4x



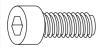
δX





Dismantle footrest brackets. Screws are obsolete.

Fastening of the adapters left+right front: between frame and footrest bracket. Use allen screws M8x30 with washers Ø8.4.



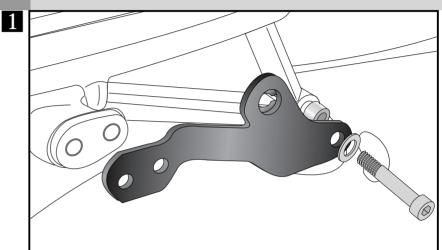
4x

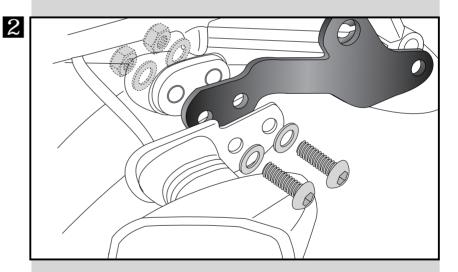
4x

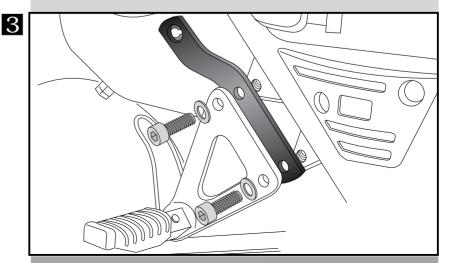


Side cases
Top cases
luggage frames
Lock it system
Softbags
Aluminium luggage
Leather luggage
Protection bars
Center stands

Chopper parts
Accessories





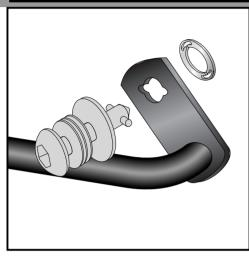


KAWASAKI KLR 650 US-Model from 2008

Item-No.: 650.206 00 01 black



## Assembling instructions



Side cases

Top cases

luggage frames

Lock it system

Softbags

Aluminium luggage

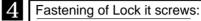
Leather luggage

Protection bars

Center stands

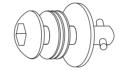
Chopper parts

Accessories



The Lock it screws will be fixed at the carriers left and right with lock washers.

You have to do it only once - the srews and lock washers remain at the carriers.



**4**x





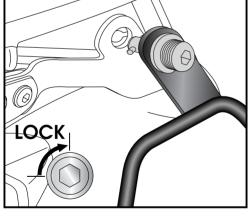
### Fastening of carrier left+right:

The carriers will now be fixed to the adapter with Lock it -screws

#### Attention!

Don't overturn the Lock it screw!

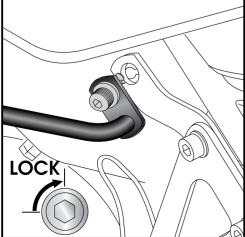
Rotate slowly one quarter of a turn until screw engages.





#### Fastening of carrier left+right:

The carriers will now be fixed to the adapter with Lock it -screws



#### Attention!

Don't overturn the Lock it screw!

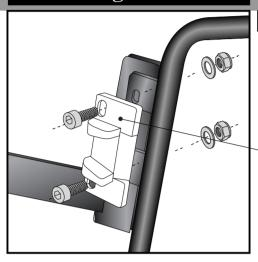
Rotate slowly one quarter of a turn until screw engages.

KAWASAKI KLR 650 US-Model from 2008

Item-No.: 650.206 00 01 black



# Assembling instructions



Side cases
Top cases
luggage frames
Lock it system
Softbags

Aluminium luggage Leather luggage Protection bars

Center stands

Chopper parts

Accessories

7 Fastening of the bracing bow left+right:

over the fender under the number plate light.

The bows will be fixed to the carrier with filister head screws M6 x20, washer Ø6,4 and self lock nut M6.

The adapter to hook in the fixing lock will be screwed too.

Hint:

The adapters are enclosed with the side cases.

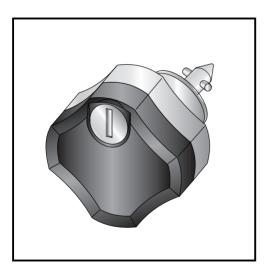
They are not included in the side carrier set.



each 4x







# Anti-theft-device

Sold separately - item-no: 151.050

It is recommended to use one on each side of the side-carrier, instead of the ordinary lock-it screw, for theft protection.

Control all screw connections after the assembling for tightness! Please notice our enclosed service information.

Also available: Engine guard Rear rack Center Stand

Item.-No.: 502.206 Item.-No.: 650.206 01 01 Item.-No.: 505.206 00 01



Hepco & Becker GmbH An der Steinmauer 6

D-66955 Pirmasens

Tel.: +49 (0)6331 - 1453 - 100 Fax: +49 (0)6331 - 1453 - 120 eMail: vertrieb@hepco-becker.de

www.hepco-becker.de