

Triumph Crash Protection

Installation Instructions

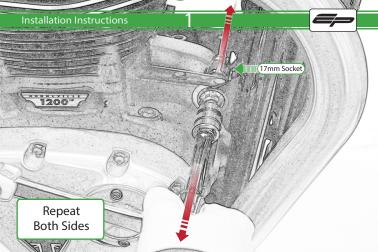
## Installation Instructions

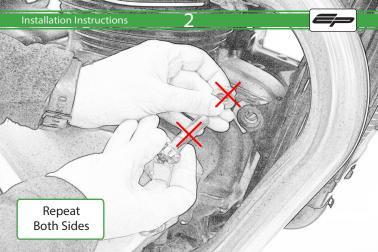


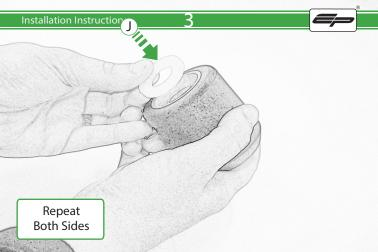
## Kit Contents PRN014714-014731


- (A) 1 x L/H Inner Bracket
- 1 x R/H Inner Bracket
- © 1 x M12 Cross Bar
- ② 2 x Large Bobbin Head
- © 2 x Outer Bracket
- © 2 x Bobbin Spacer
- © 2 x Washer M12 BZP
- ⊕ 2 x M12 x 180 x 1.25 Caphead
- ① 2 x M12 x 65 x 1.25 Caphead
- ① 2 x Polyurathane Washer



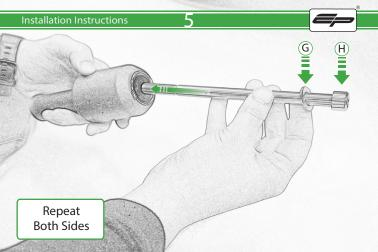


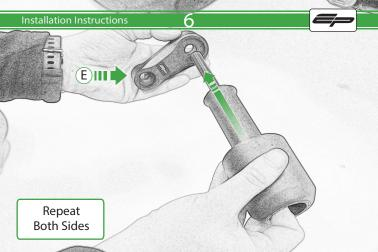


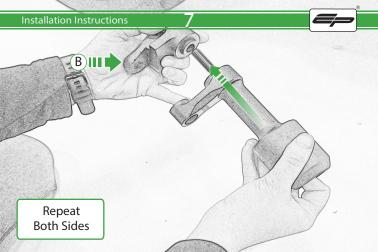


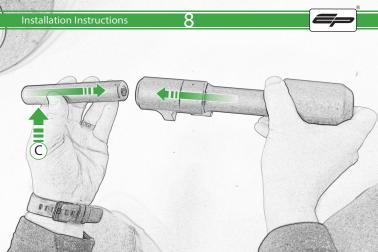


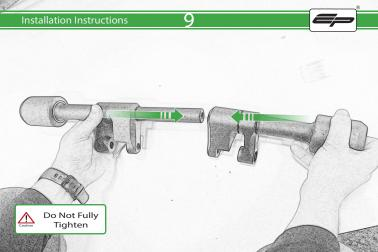


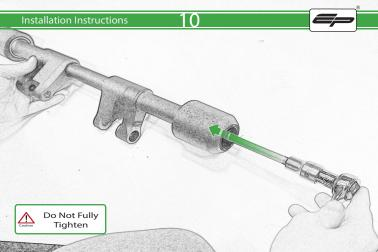


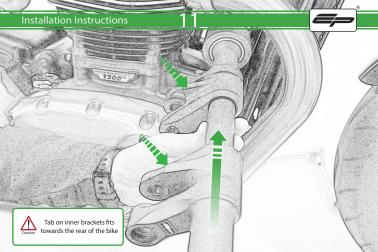





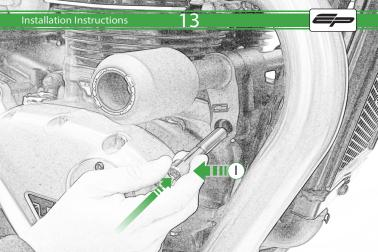


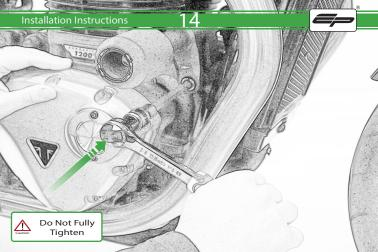


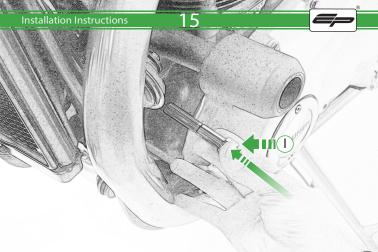


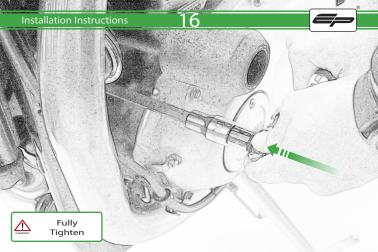


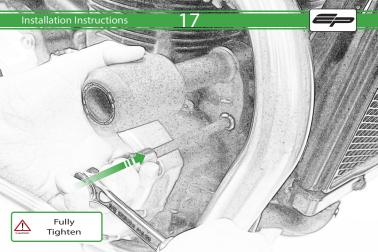


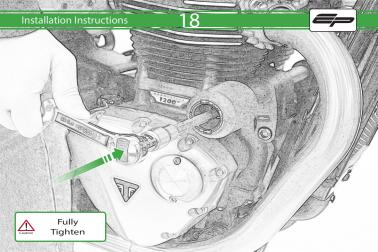



















It is recommended that periodic inspections are made to ensure that all bolts are tightend to the specified torque settings.

Should the bike be involved in an accident a thorough inspection should be made and any components that have taken an impact, no matter how small, be replaced





www.evotech-performance.com