

Installation Instructions

Installation Instructions



TRIUMPH STREET TRIPLE and RX CRASH PROTECTION

Product Reference - 12732

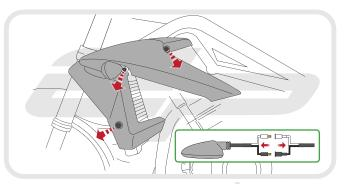
Kit Contents

- A 1 x RH Bobbin Spacer (Shortest)
- B 1 x LH Bobbin Spacer (Longest)
- © 1 x LH Bobbin Frame Spacer
- ① 1 x M10 60 x 1.25 Bolts
- E 2 x Bobbin Heads

- F 2 x Mounting Bosses
- © 2 x Impact Absorbing Washers
- H 2 x M10 Large Washers
- ① 2 x M10 Standard Washers
- ① 3 x M10 80 x 1.25 Bolts



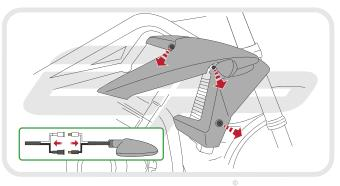








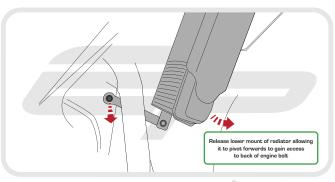








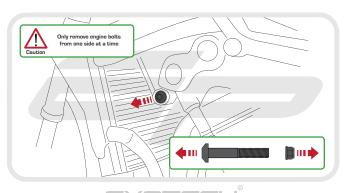






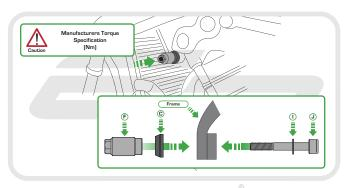








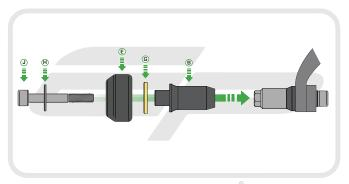








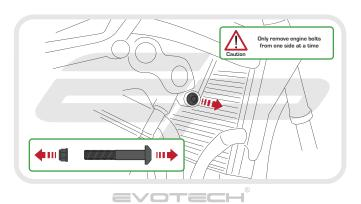






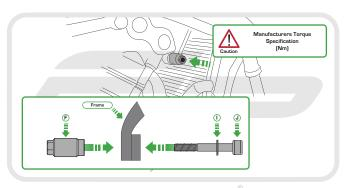
Installation Instructions







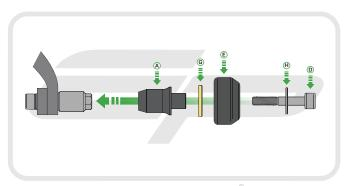
























It is recommended that periodic inspections are made to ensure that all bolts are tightend to the specified torque settings.

Should the bike be involved in an accident a thorough inspection should be made and any components that have taken an impact, no matter how small, be replaced





www.evotech-performance.com