

Ducati Multistrada 1260 Engine Guard

Installation Instructions

Installation Instructions

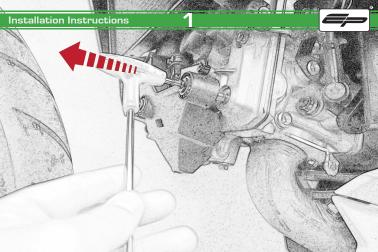


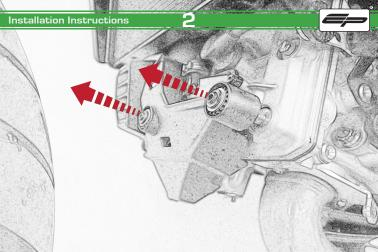
Kit Contents PRN013979


- A 1 x Exhaust Bracket
- B 1 x Header Bracket
- © 1 x Inner Grill

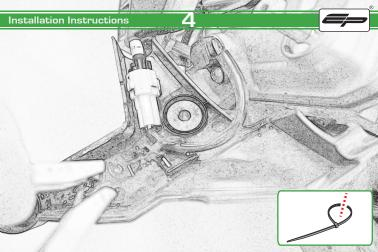
 © 2 x Cable Ties
- © 2 x Grommets
- F 2 x Top Hat Spacer
- © 3 x M6 Black Washer
- H 4 x M4 Flange Nuts
- 1 5 x M6 x 12mm Black Button Head Bolts





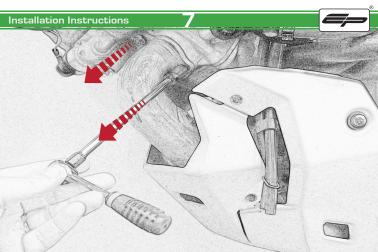


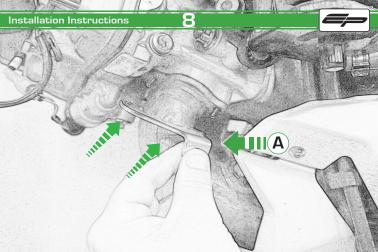








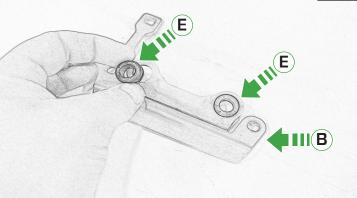


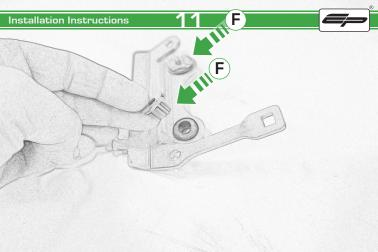


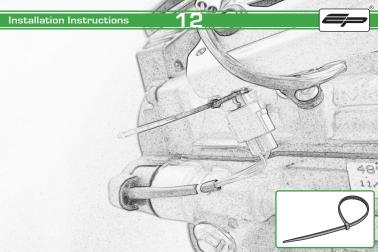


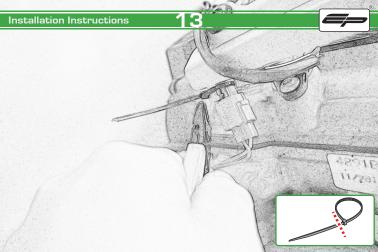


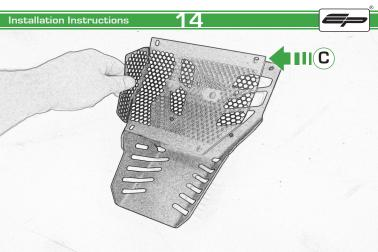


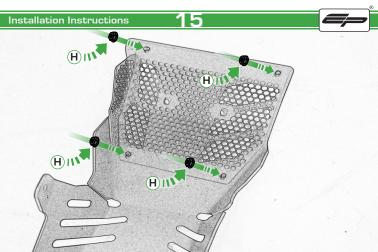


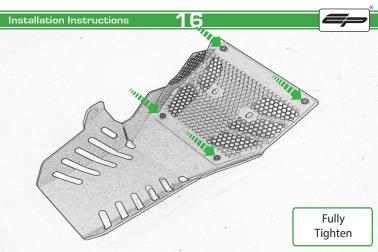





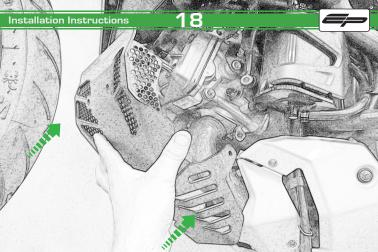


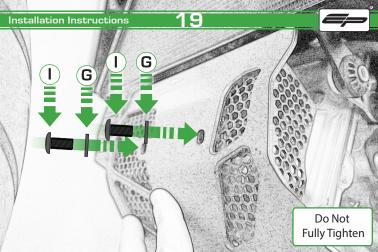


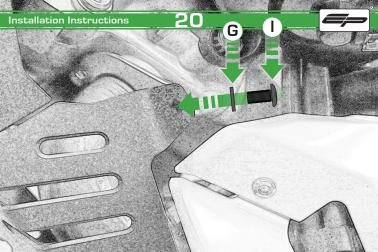























It is recommended that periodic inspections are made to ensure that all bolts are tightend to the specified torque settings.

Should the bike be involved in an accident a thorough inspection should be made and any components that have taken an impact, no matter how small, be replaced





www.evotech-performance.com