



DUCATI SCRAMBLER ICON and URBAN ENDURO 2015 TAIL TIDY

Product Reference - 12259

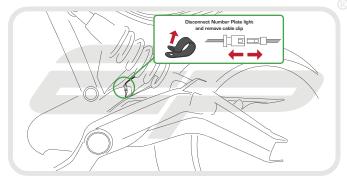
Kit Contents

- A 1 x Tail Tidy Mounting Plate
- B 1 x Licence Plate Holder
- © 1 x Reflector Bracket
- D 1 x Reflector
- E 1 x M6 12 Black Button Head
- F 1 x M6 Washer
- © 2 x Mounting Spacers
- 🖲 2 x M5 20 Black Button Heads

- 1 2 x M5 12 Countersink Screws
- J 2 x M4 8 Black Button Heads
- 🛞 2 x M8 Washers
- C 2 x Number Plate Screws
- M 2 x Number Plate Nuts
- N 4 x M8 16 Black Button Heads
- 0 6 x Cable Ties



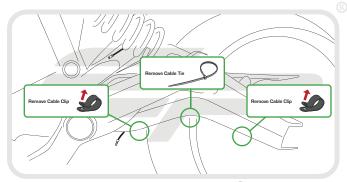








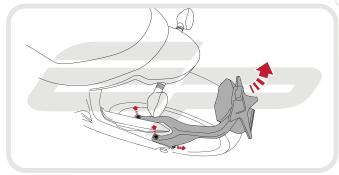








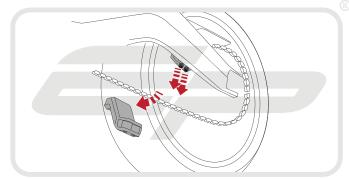








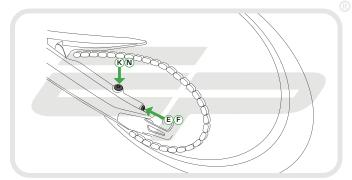








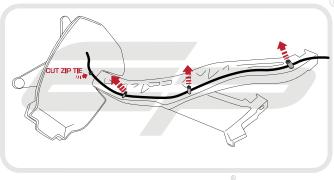






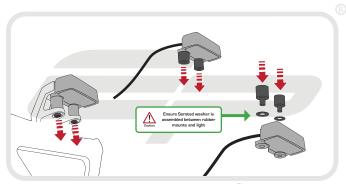








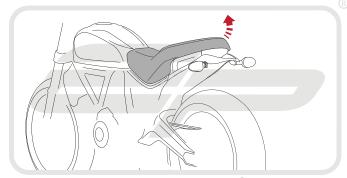








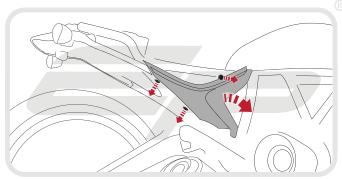






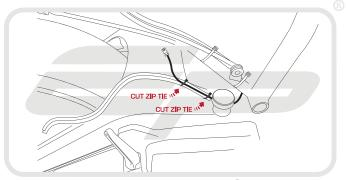








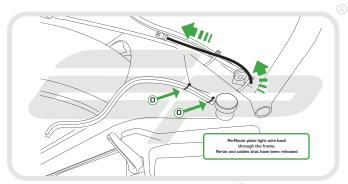




11



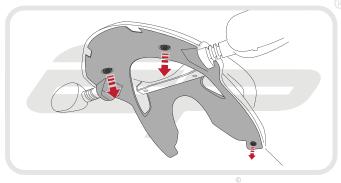








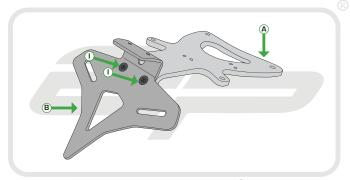








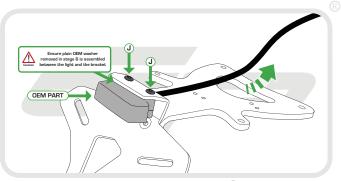








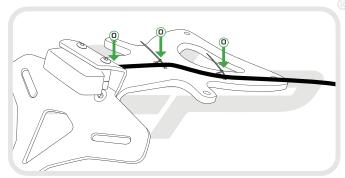








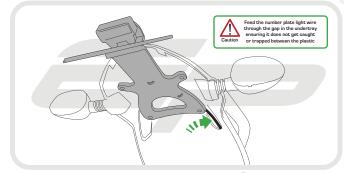






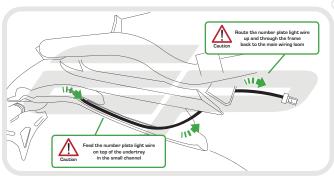








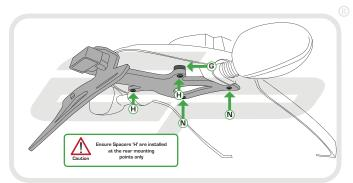








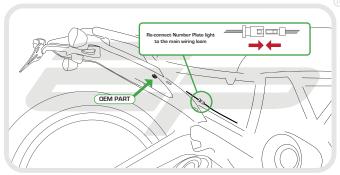










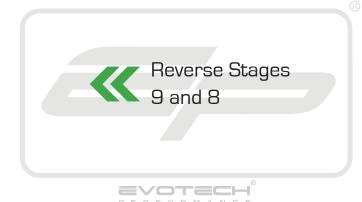













Reflector Bracket Installation









After installation of your tail tidy ensure that the licence plate does not contact the rear tyre when suspension is fully compressed. Ensure all electrics including indicators, tail light, brake light and licence plate light lights are working correctly before riding the motorcycle. It is recommended that periodic inspections are made to ensure that all fixings are fully tightend.





www.evotech-performance.com