

Triumph Street Triple Crash Protection

Installation Instructions

Installation Instructions



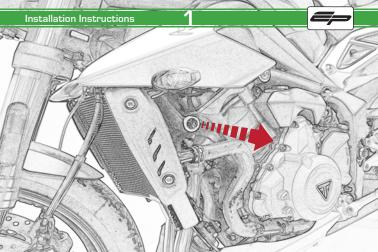
Product No: PRN013706

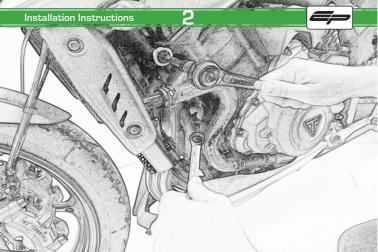
- A 1 x M10 x 190 Caphead
- B 1 x M10 x 160 Caphead
- © 1 x Short Spacer

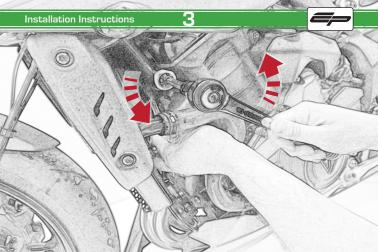
Kit Contents

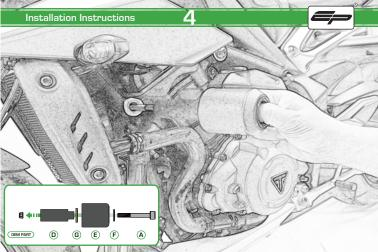
- 1 x Long Spacer
 2 x Bobbin Head
- © 2 x Bobbin Head
- © 2 x M10 Washer
- © 2 x Polyurathane Washer

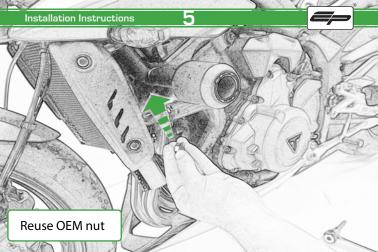


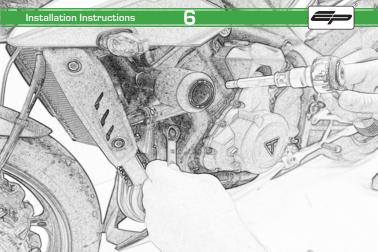


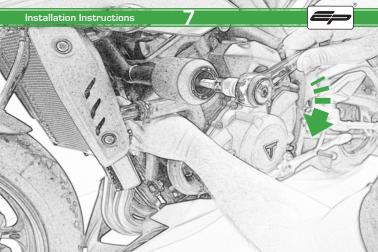




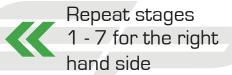




















/\ ESSENTIAL CHECKS /\



It is recommended that periodic inspections are made to ensure that all bolts are tightend to the specified torque settings.

Should the bike be involved in an accident a thorough inspection should be made and any components that have taken an impact, no matter how small, be replaced

