

Installation Instructions



DUCATI SCRAMBLER 2015 CRASH PROTECTION

Product Reference - 12248

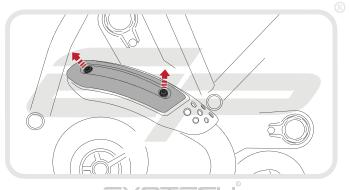
Kit Contents

- A 1 x M12 Spindle
- B 1 x LH Frame Shim
- © 2 x Bobbin Heads
- ② 2 x Bobbin Spacers
- © 2 x M12 Nyloc Nuts
- F 2 x M12 Washers





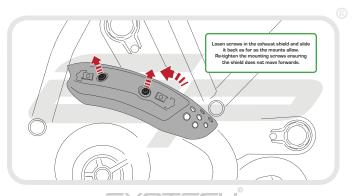






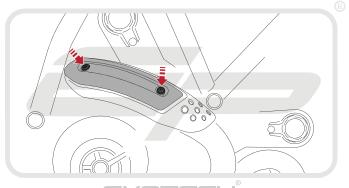








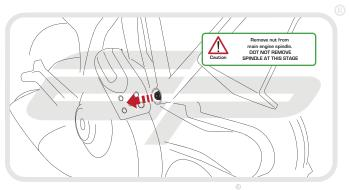






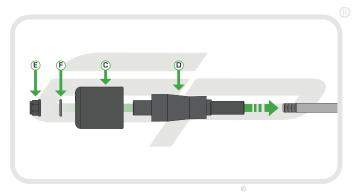








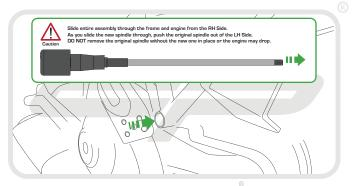




Installation Instructions

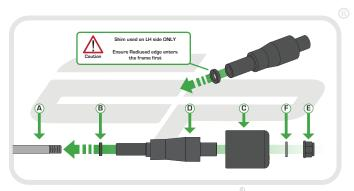






Installation Instructions

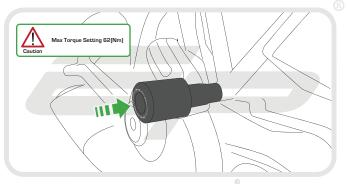


















It is recommended that periodic inspections are made to ensure that all bolts are tightend to the specified torque settings.

Should the bike be involved in an accident a thorough inspection should be made and any components that have taken an impact, no matter how small, be replaced





www.evotech-performance.com