

**Installation Instructions** 

## Installation Instructions



## BMW R1200 R RADIATOR GUARD

Product Reference - 12256

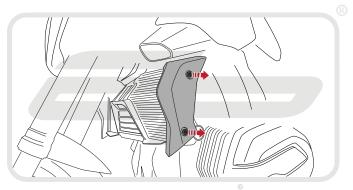
## Kit Contents

- A 1 x Radiator Guard
- B 1 x 6mm Neoprene Foam
- © 1 x 3mm Neoprene Foam
- © 2 x M5 10 Socket Button Head Screws (not needed for this model)





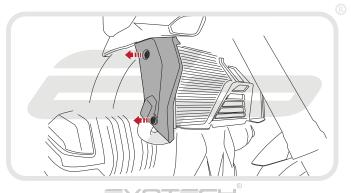




EVOTECH PERFORMANCE

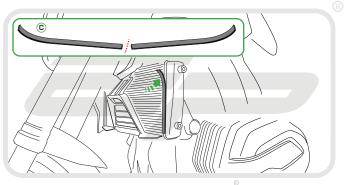








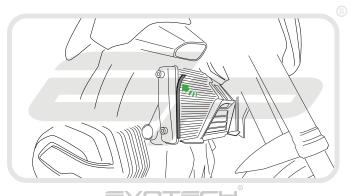






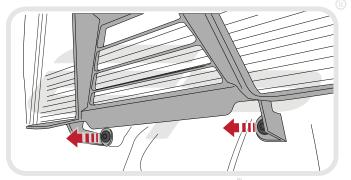














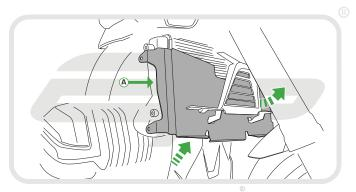








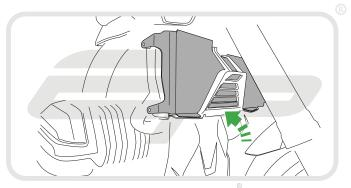








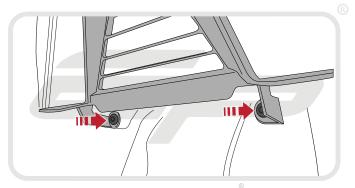






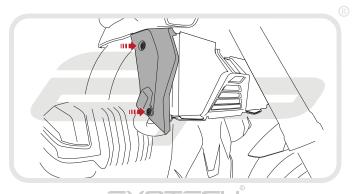






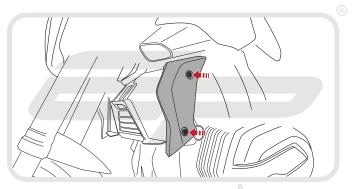


















## N ESSENTIAL CHECKS 🛝



It is recommended that periodic inspections are made to ensure that dirt and debris have not become trapped between the guard and the radiator/oil cooler. Such dirt and debris would reduce the cooling efficiency of the radiator/oil cooler.

It is recommended that periodic inspections are made to ensure that all fixings are fully tightend.





www.evotech-performance.com