

MV Agusta Radiator Guard and Oil Cooler - 13447 Installation Instructions



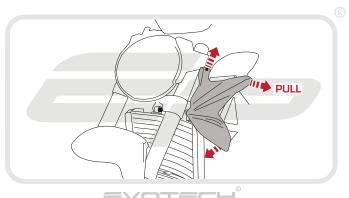
Kit Contents

- A 1 x Radiator Guard
- B 1 x Oil Cooler Guard
- © 1 x Neoprene
- ① 2 x M4 8 Socket Button Head Screws
- © 2 x M4 Washers
- © 9 x Rubber Spacers





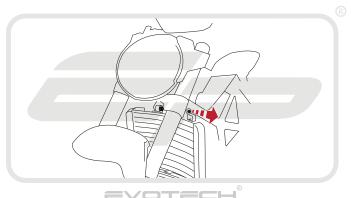




PERFORMANCE

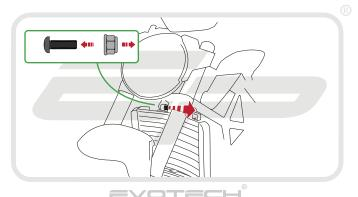






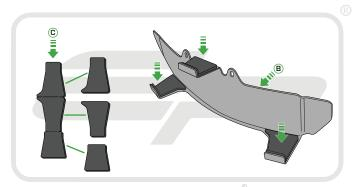








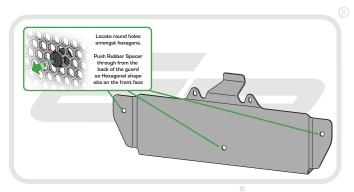






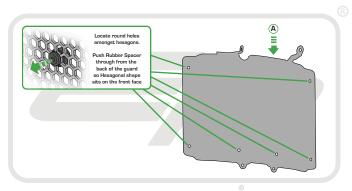






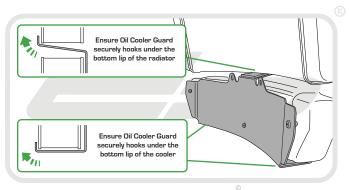






Installation Instructions

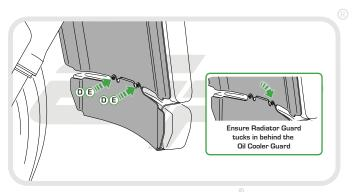








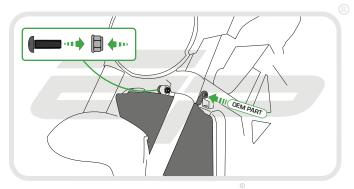
























N ESSENTIAL CHECKS 🛝



It is recommended that periodic inspections are made to ensure that dirt and debris have not become trapped between the guard and the radiator/oil cooler. Such dirt and debris would reduce the cooling efficiency of the radiator/oil cooler.

It is recommended that periodic inspections are made to ensure that all fixings are fully tightend.





www.evotech-performance.com