

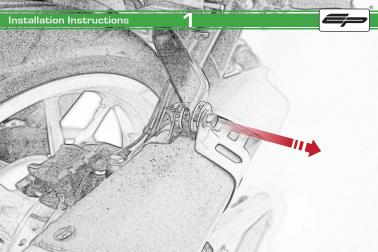
KTM 390
Exhaust Hanger
Installation Instructions


## Installation Instructions

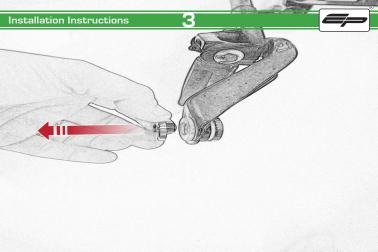


## Kit Contents PRN013780

- A 1 x Exhaust Hanger
- (B) 2 x M8 x 20 Black Button Head Bolts
- © 2 x M8 Black Washers



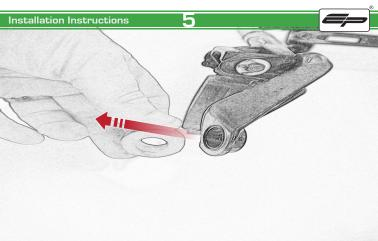


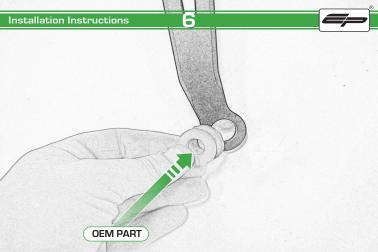




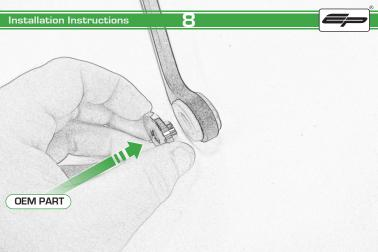


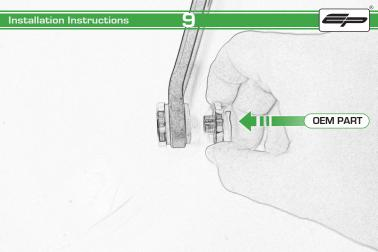






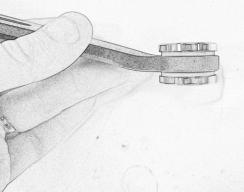


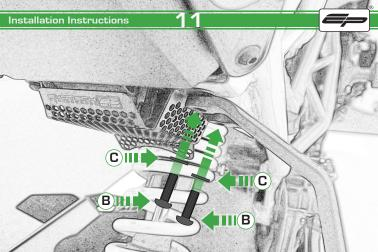


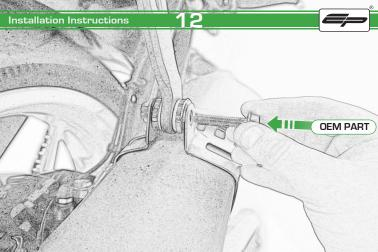
















It is recommended that periodic inspections are made to ensure that all bolts are tightend to the specified torque settings.

Should the bike be involved in an accident a thorough inspection should be made and any components that have taken an impact, no matter how small, be replaced





www.evotech-performance.com