

Ducati Multistrada 1260 SP Connect Sat Nav Mount



Kit Contents PRN014359-014677

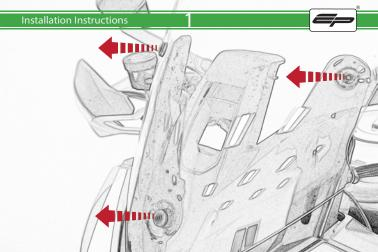
- A 1 x M6 x 16 Countersunk Screw
- B 1 x Pivot Plate
- © 1 x SP Connect Plate
- E 2 x P-clips (No.1)
- (F) 2 x P-clips (No.2)
- G 2 x P-clips (No.3)
- H 2 x P-clips (No.4)
- 1 2 x Lobe Screw
- ① 2 x Locking Washer
- 🛞 2 x M5 Black Washer

L 2 x M4 x 5mm Button Head Bolts

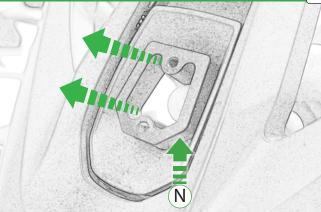
Sub Kit

- 🛞 1 x Rubber Pad
- N 1 x Screen Mounting Bracket
- ① 1 x Main Plate
- P 2 x M5 x 12mm Button head Bolts






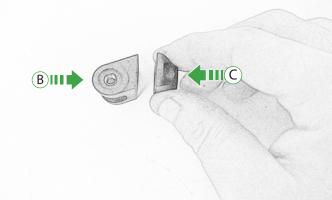


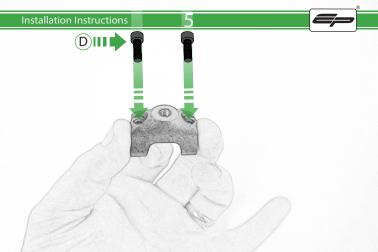


a state of the second























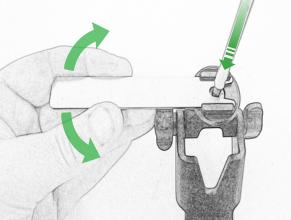
8

Installation Instructions O L ш Ш K K

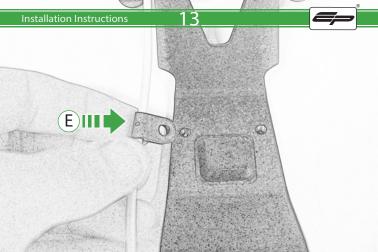


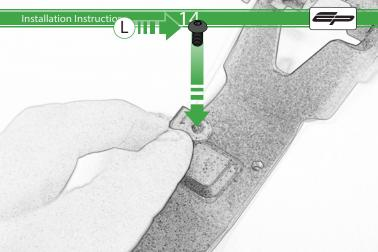







1 2













It is recommended that periodic inspections are made to ensure that all bolts are tightend to the specified torque settings.

Should the bike be involved in an accident a thorough inspection should be made and any components that have taken an impact, no matter how small, be replaced





www.evotech-performance.com