

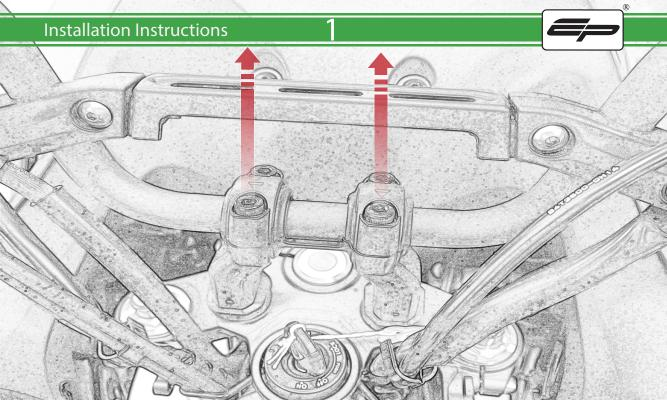
www.evotech-performance.com
Yamaha Tracer 7 Garmin Sat Nav Mount

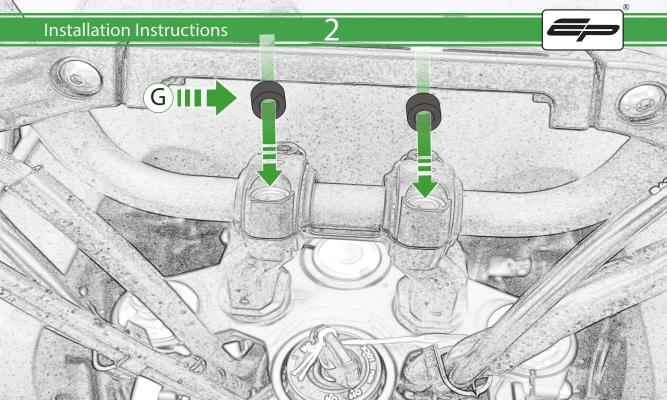
Installation Instructions

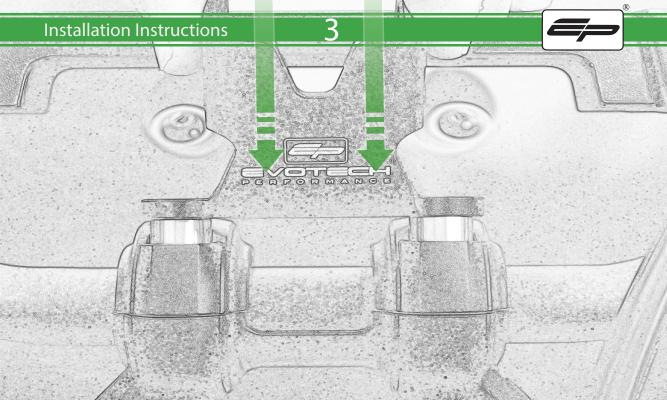


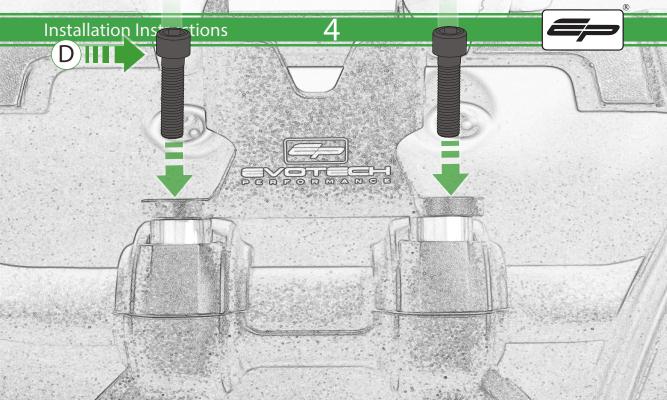
Kit Contents

- A 1 x Pivot Plate
- (B) 1 x Main Bracket
- © 1 x Garmin Plate
- D 1 x M8 Caphead Bolt
- (E) 2 x Nord Washer
- (F) 2 x M5 x 8mm Black Button Head Bolt
- © 2 x Spacer
- H 2 x M5 x 12 Caphead Bolt
- 1 4 x M4 x 10mm Black Button Head Bolts

















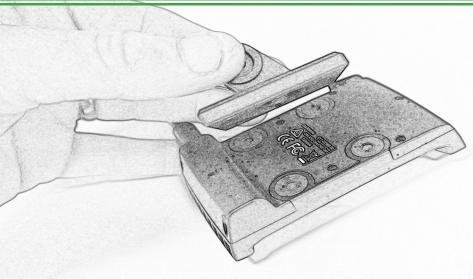



















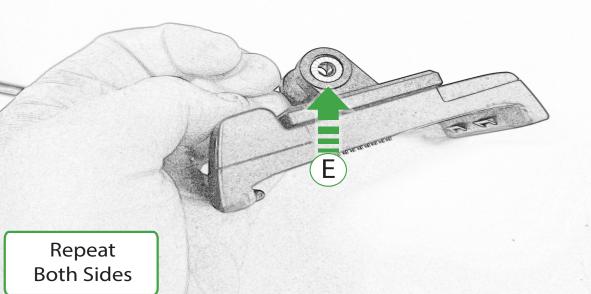








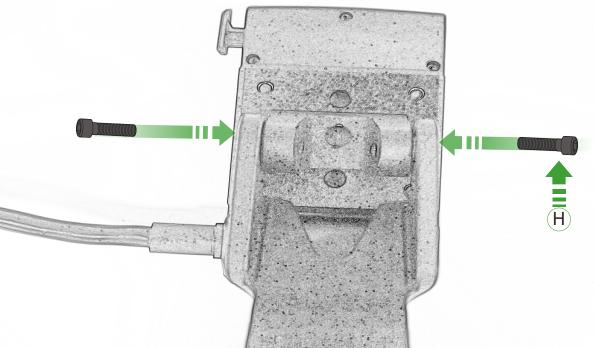
















It is recommended that periodic inspections are made to ensure that all bolts are tightend to the specified torque settings.

Should the bike be involved in an accident a thorough inspection should be made and any components that have taken an impact, no matter how small, be replaced





www.evotech-performance.com