

www.evotech-performance.com Triumph Tiger 1200 SP Connect Sat Nav Mount **Kit Contents**

- A 1 x M6 x 16 Countersunk Screw
- B 1 x Pivot Plate
- © 1 x SP Connect Plate
- D 1 x Spanner
- E 1 x Anti Vibration Plate Adaptor
- F 2 x P-clips (No.1)
- G 2 x P-clips (No.2)
- H 2 x P-clips (No.3)
- 1 2 x P-clips (No.4)
- ① 2 x Lobe Screw
- K 2 x Locking Washer

L 2 x M5 Black Washer
M 2 x M4 x 5mm Button Head Bolts
N 2 x M5 x 10mm Caphead Bolts

0 2 x M5 x 6mm Black Button Head Bolt

Sub Kit

- (AA) 2 x M5 x 25 Silver Button Head Bolt
- ^{BB} 2 x M5 x 20 Silver Button Head Bolt
- CC 4 x Top Hat Spacer

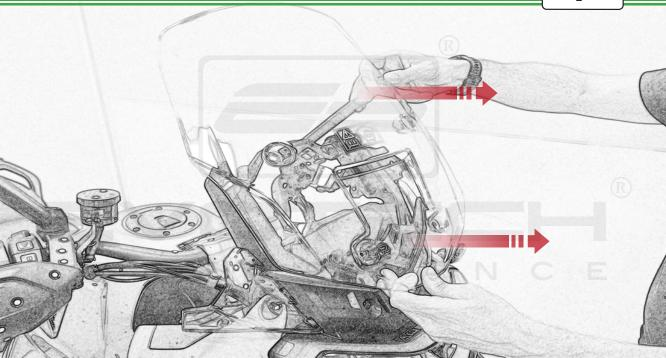
RMANCE



0/

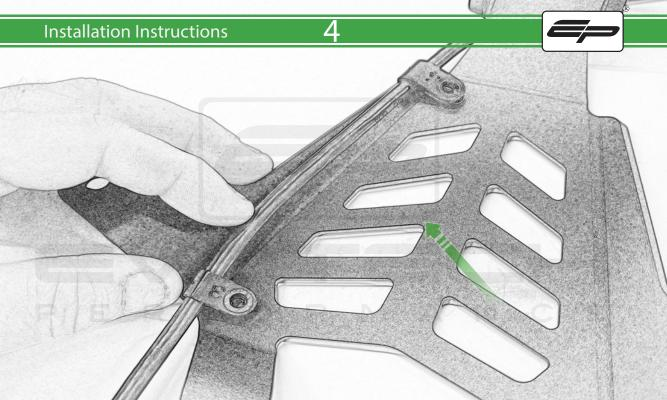


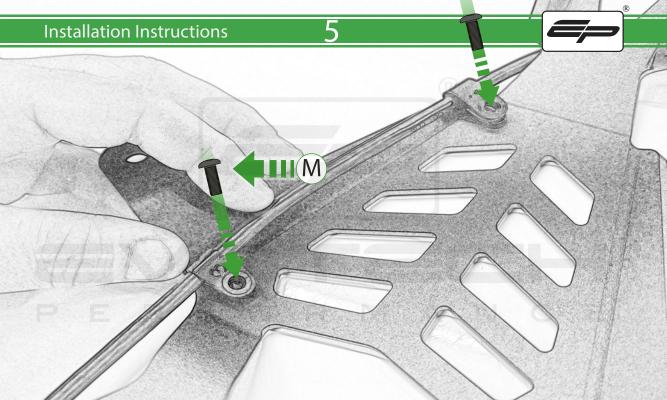










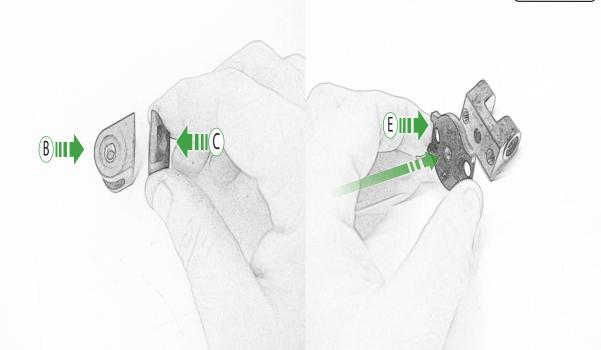


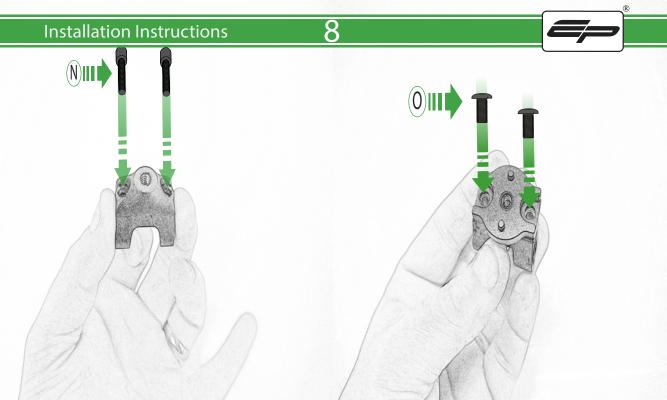


SP Connect Standard Mount

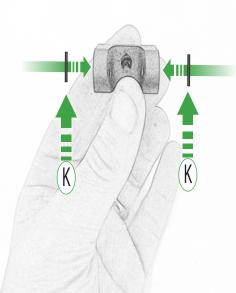
SP Connect Anti Vibration Mount
















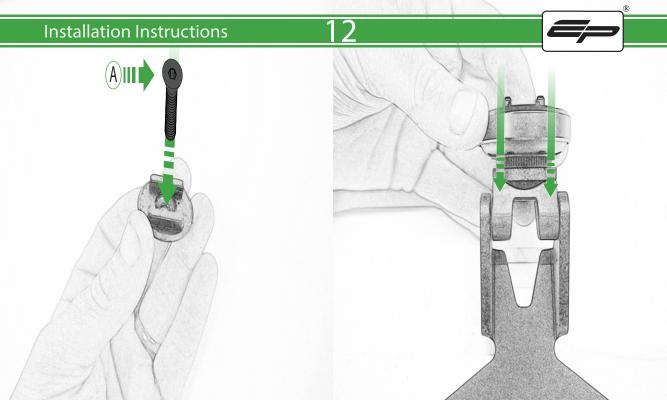









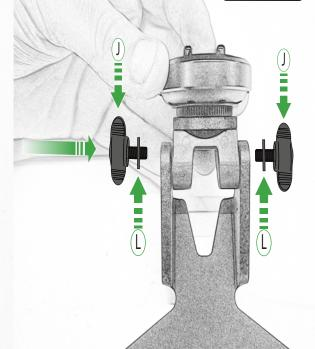
1 1





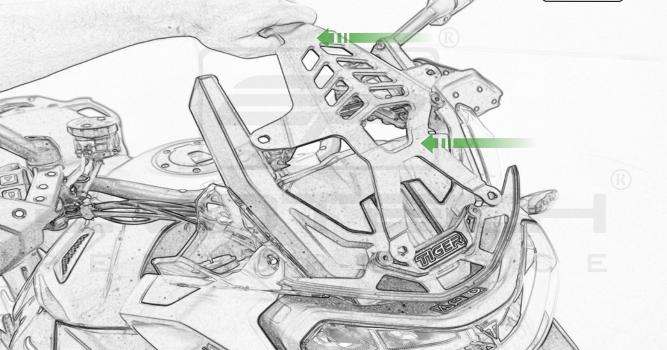






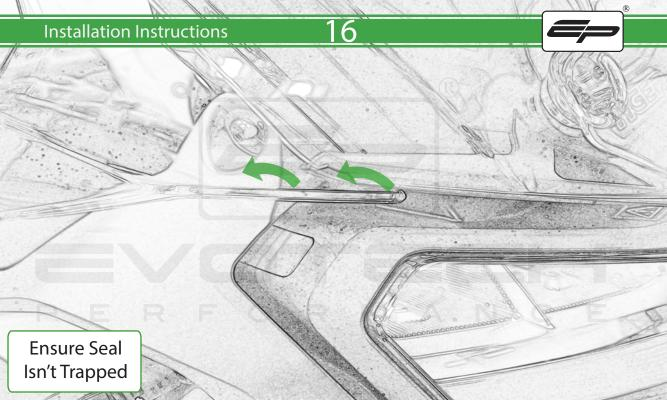


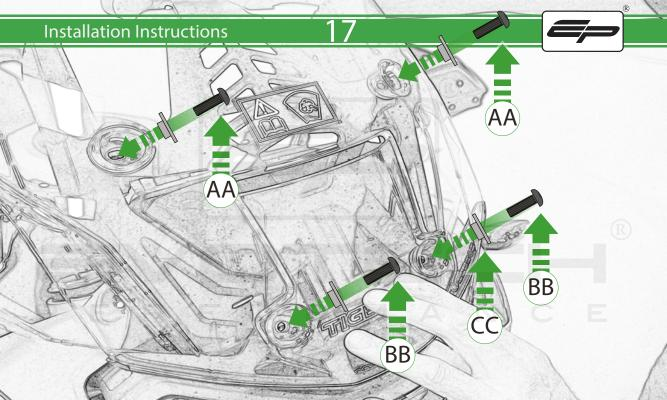














It is recommended that periodic inspections are made to ensure that all bolts are tightend to the specified torque settings.

Should the bike be involved in an accident a thorough inspection should be made and any components that have taken an impact, no matter how small, be replaced



www.evotech-performance.com