

www.evotech-performance.com Kawasaki Ninja 1000SX Quad Lock Sat Nav Mount

Installation Instructions



Kit Contents PRN014568-015098

A 1 x Main Plate

L 2 x M5 Black Washer

(B) 1 x Pivot Plate

- M 2 x M4 x 5mm Black Button Head Bolts
- © 1 x Quad Lock Sub Bracket
- D 1 x Quad Lock Mounting Bracket
- **E** 2 x M5 x 8mm Black Button Head Bolts
- F 2 x P-clips (No.1)

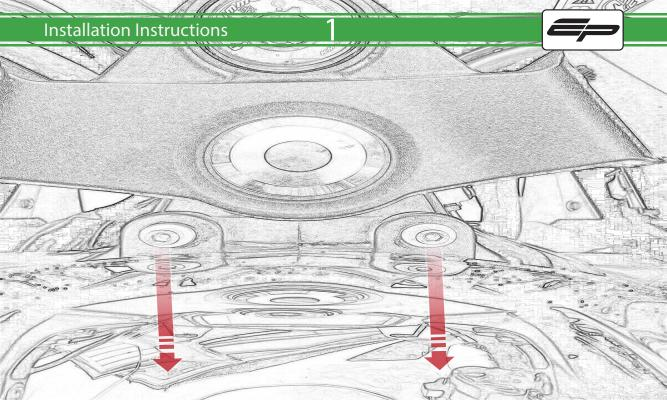
Sub Kit


© 2 x P-clips (No.2)

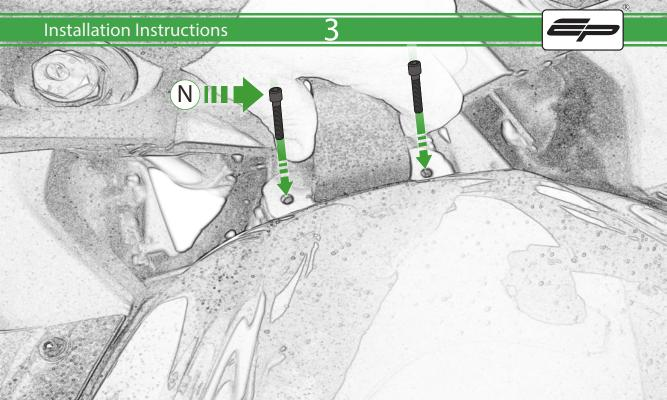
N 2 x M6 x 35mm CapHead Bolt

- H 2 x P-clips (No.3)
- ① 2 x P-clips (No.4)
- ① 2 x Lobe Screw
- © 2 x Locking Washer



























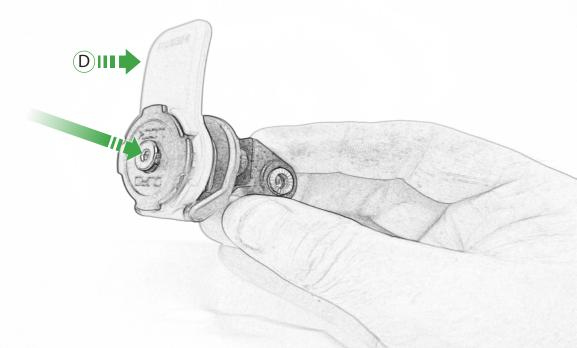






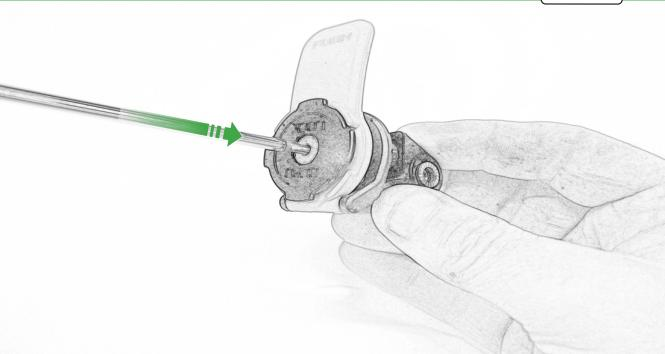
à

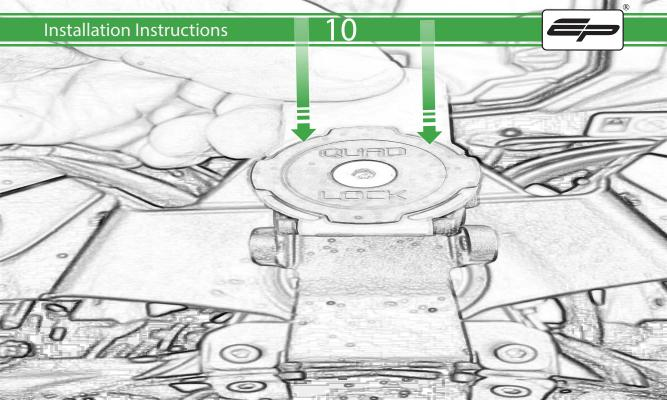


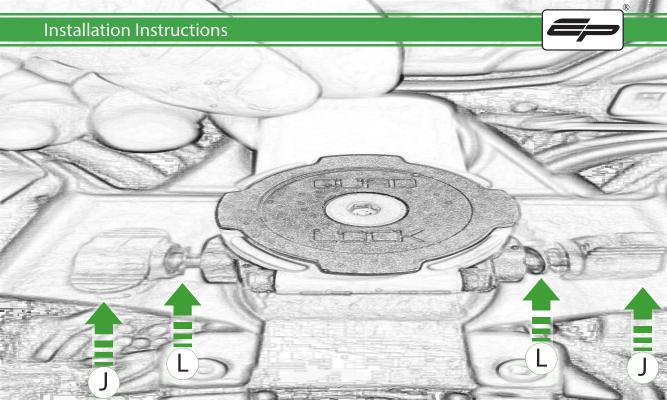
















It is recommended that periodic inspections are made to ensure that all bolts are tightend to the specified torque settings.

Should the bike be involved in an accident a thorough inspection should be made and any components that have taken an impact, no matter how small, be replaced





www.evotech-performance.com