

Ducati Multistrada V4 SP Connect Sat Nav Mount

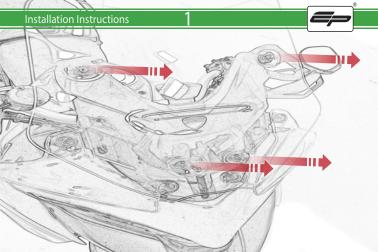
Installation Instructions

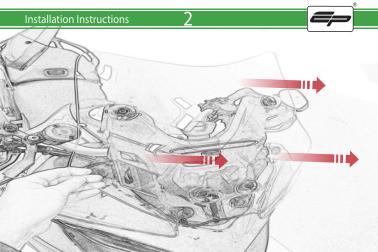
Installation Instructions

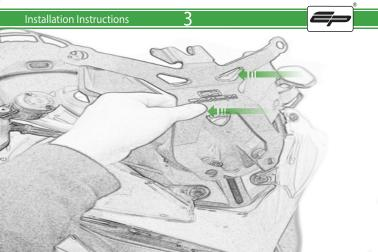


Kit Contents PRN014359-014677

- (A) 1 x M6 x 16 Countersunk Screw (L) 2 x M4 x 5mm Button Head Bolts
- (B) 1 x Pivot Plate M 2 x M5 x 10mm Caphead Bolts N 4 x Special Washer
- © 1 x SP Connect Plate
- 1 x M5 Nyloc Nut E 2 x P-clips (No.1)
- F 2 x P-clips (No.2)
- © 2 x P-clips (No.3)
- H 2 x P-clips (No.4)
- 1 2 x Lobe Screw
- ① 2 x Locking Washer
- (K) 2 x M5 Black Washer



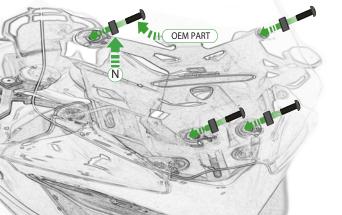

















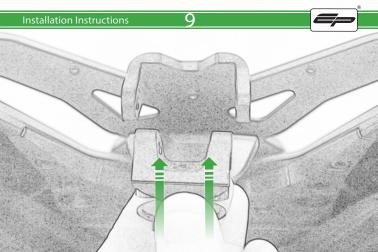


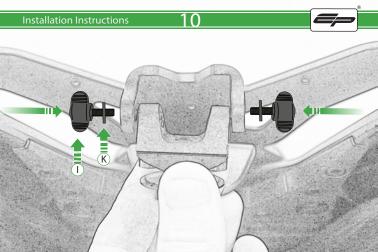


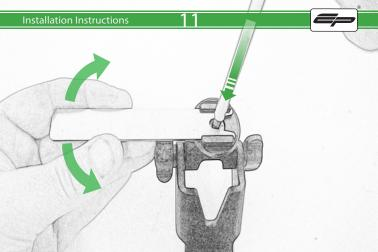


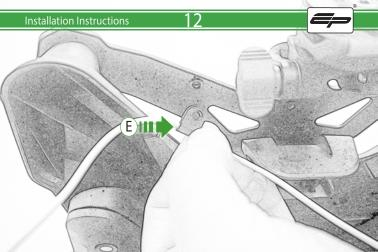


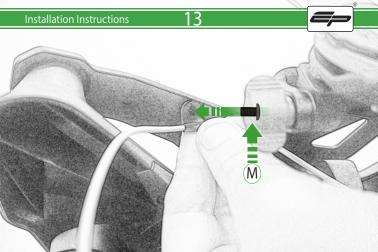
Both Sides















It is recommended that periodic inspections are made to ensure that all bolts are tightend to the specified torque settings.

Should the bike be involved in an accident a thorough inspection should be made and any components that have taken an impact, no matter how small, be replaced





www.evotech-performance.com