

Installation Instructions

Installation Instructions



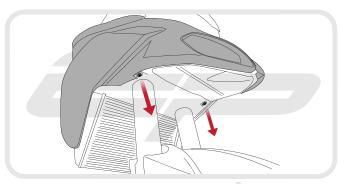
DUCATI MULTISTRADA 2010 ONWARDS OIL COOLER GUARD

Product Reference - 8601

Kit Contents

- A 1 x Oil Cooler Guard
- **B** 1 x Neoprene Foam
- © 1 x Zip Tie (200 x 3.5mm)

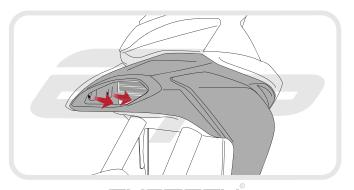








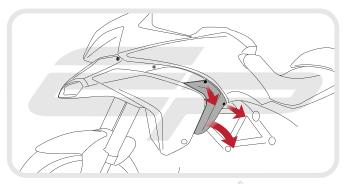




PERFORMANCE

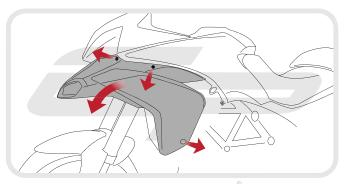






EVOTECH

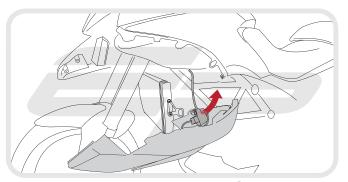






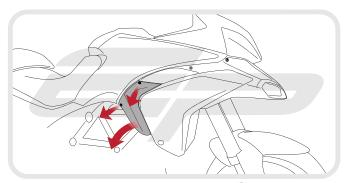








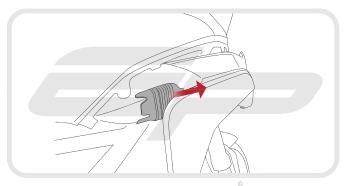






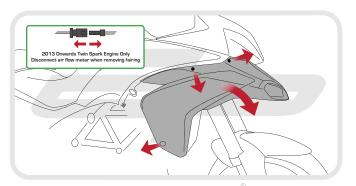
Installation Instructions







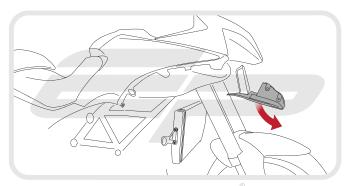






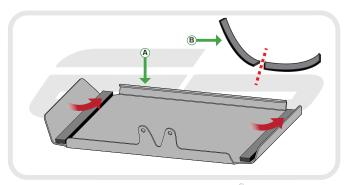








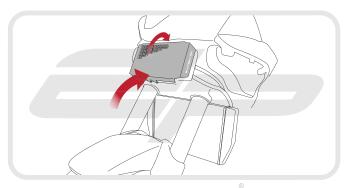






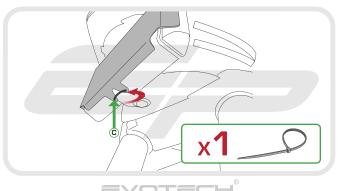














Reverse Stages
9 - 1





Maintenance

It is recommended that periodic inspections are made to ensure that dirt and debris have not become trapped between the guard and the radiator/oil cooler. Such dirt and debris would reduce the cooling efficiency of the radiator/oil cooler





www.evotech-performance.com